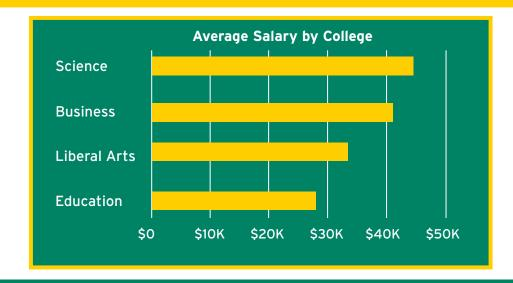
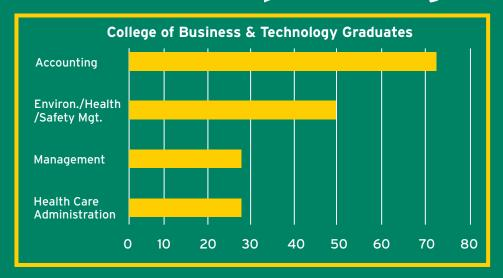
The Outcomes Survey Fall 2014 and Spring 2015

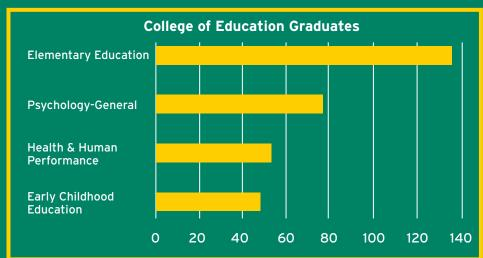


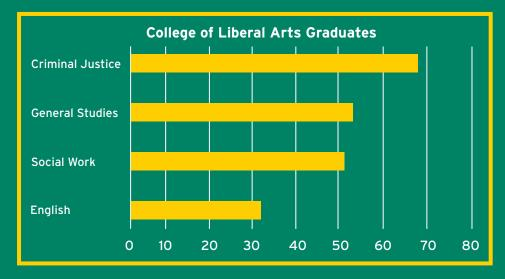
of respondents are either employed or seeking additional education.

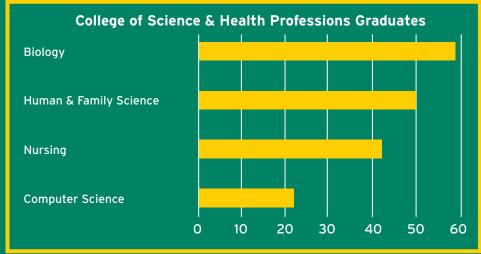


Top 4 Majors by College









Employment Status By College

73%

82%

80%

75%









Liberal Arts

Business

Education

Science/health

This collected data provides prospective and current students with a snapshot of the benefits and opportunities a degree from NSU can provide. The purpose of this study goes beyond recruitment as it gives the university's colleges a real-time reflection of an ever-changing economic landscape in order to better tailor programs to maintain the reputation of NSU graduates as competitive, competent, and well prepared.



