Graduation Outcomes Survey

Fall 2017 & Spring 2018

FINAL UNIVERSITY OUTCOME

89%

of respondents are either employed, part-time, full-time, seeking additional education, engaged in volunteer service, or engaged in military service



AVERAGE INCOME/SALARY (RESPONDENTS ONLY)



College of Business & Technology



College of Liberal Arts

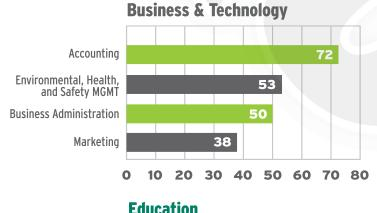


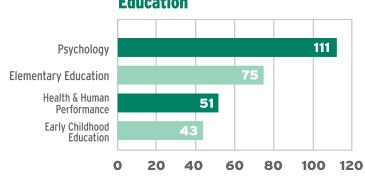
College of Education



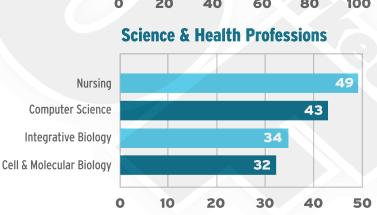
Gregg Wadley College of Science & Health Professions

TOP 4 MAJORS BY COLLEGE (GRADUATES)





Criminal Justice General Studies Social Work English 28 0 20 40 60 80 100

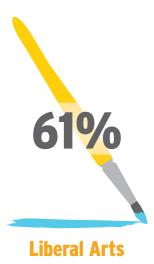


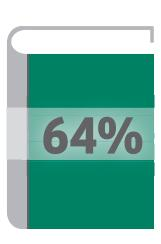
RESPONDENTS WORKING FULL TIME, BY COLLEGE

(RESPONDENTS ONLY)

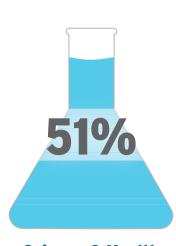


Business & Technology





Education



Science & Health Professions

