

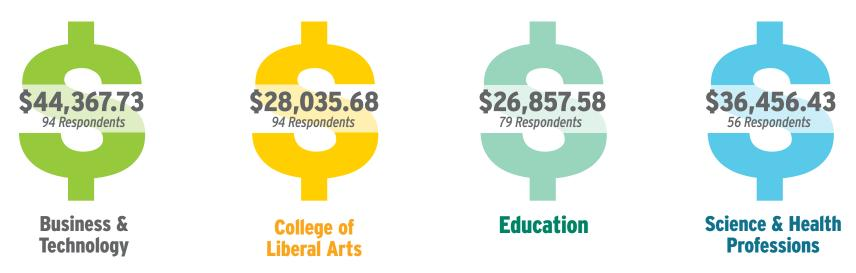
OUTCOMES SURVEY Fall 2015 & Spring 2016

FINAL UNIVERSITY OUTCOME

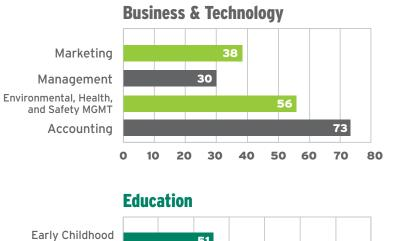
88% of respondents are either employed or seeking additional education

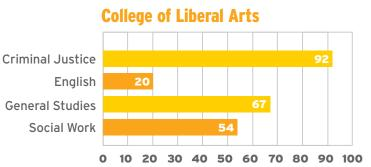


AVERAGE INCOME/SALARY



TOP 4 MAJORS BY COLLEGE (BY NUMBER OF GRADUATES)

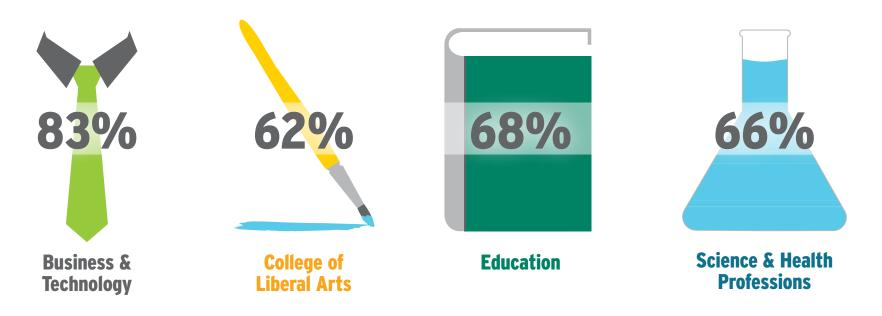




Science & Health Professions



RESPONDENTS WORKING FULL TIME BY COLLEGE (BY NUMBER OF GRADUATES)



NORTHEASTERN STATE UNIVERSITY



This collected data provides prospective and current students with a snapshot of the benefits and opportunities a degree from NSU can provide. The purpose of this study goes beyond recruitment as it gives the university's colleges a real-time reflection of an ever-changing economic landscape in order to better tailor programs to maintain the reputation of NSU graduates as competitive, competent and well prepared.