



AMERICAN INDIAN SCHOLAR PROFILE

espite a mountain of hardships, Krista Boston's resilience has helped her accomplish her goals. An American Indian of Choctaw and Cherokee descent, she began by earning an associate degree in General Studies at Connors State College.

When deciding which four-year institution she wanted to attend, Boston considered several factors: affordability, degree options and location-all which lead her to determine Northeastern State University was the right fit for her.

"Right out of high school I made my first attempt at college," Boston said. "Let's just say that I came across more than a few hurdles, but several years later still managed to make my dream a reality."

Boston has been a college student and a higher education professional for 12 years now. In addition to her associate degree, she has earned a Bachelor of Arts in American Indian Studies and a Master of Science in Higher Education Leadership (2016), both from NSU. She is currently in her first year of a doctoral program in Educational Leadership & Policy Studies from Oklahoma State University-Tulsa.

During her time at NSU, Boston was involved in several on campus organizations and honor societies including Alpha Chi, Pi Gamma Mu and Phi Alpha Theta.

"The majority of my educational journey has been as a part-time, non-traditional student that worked a job full-time, as well as being a mother and wife."

During this span of time, Boston said that she encountered multiple obstacles, including several years where she was a single mother who juggled both full-time employment and college courses. Even today, she faces these same challenges as a full-time Ph.D. student, a wife and a mother of two.

Boston said that the support of her family and friends has been instrumental in helping her overcome these obstacles and allowing her to continue to pursue her dearee.

"They have been a huge support, allowing me to attend college as a non-traditional student and stepping in when needed for children's activities."

The guidance of her mentors, Boston said, ensured that she did not give up on her education dreams.

"I consider myself extremely fortunate to have two mentors that have consistently guided and encouraged me through this process-Dr. Benjamin Kracht and Dr. Susan Frusher. Both provided a solid foundation of support and advice for me throughout the years. Without their guidance, I would not be where I am today."

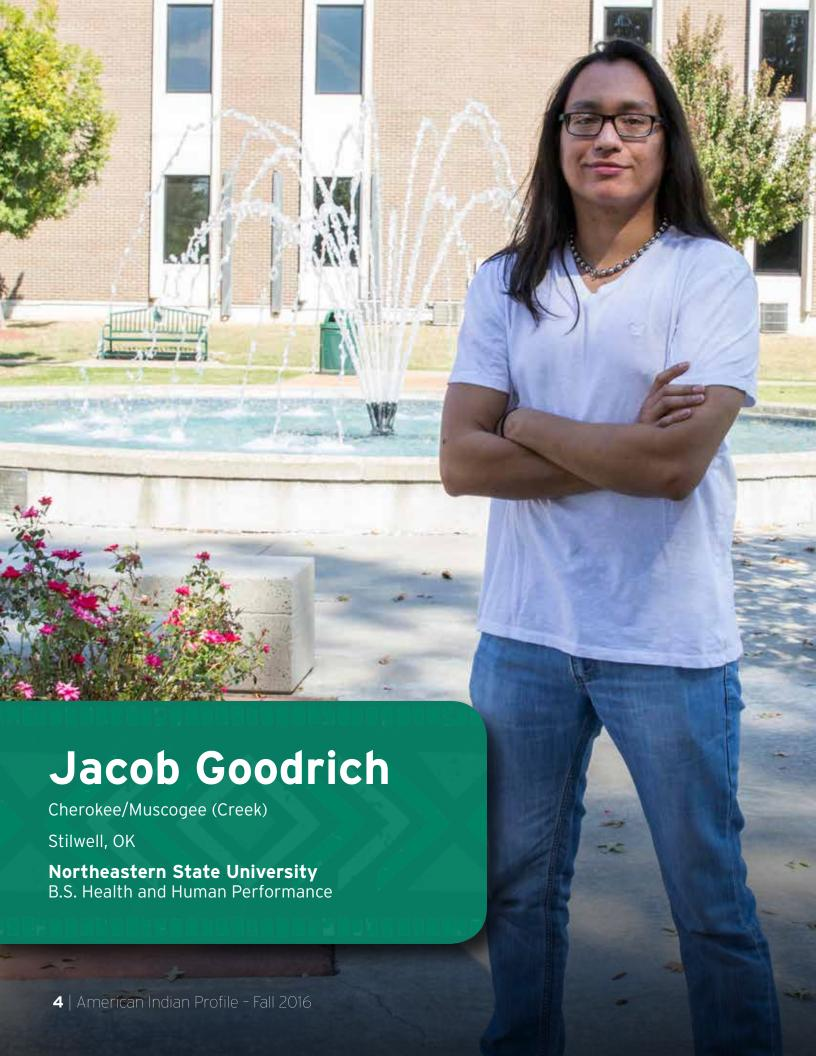
Today, as a coordinator for TRIO Student Support Services at NSU, Boston believes that her firsthand experience of some of the struggles that students face gives her the ability to better relate to students and be more proficient as an advisor and mentor.

"Not only was I able to earn two degrees from NSU, I was allowed the benefit of being able to really empathize with students here," Boston said. "This has helped me to become a better higher education professional and solidified my drive and passion to help other students succeed.

"Professionally, I hope to make strides in the improvement of persistence, retention and graduation rates of American Indian students."

Boston's best advice for future students? Never give up.

"The road to earning a degree is never an easy one and you will face hardships and obstacles. Don't be afraid to reach out during those times, there are people that will help you get through this process."



AMERICAN INDIAN SCHOLAR PROFILE

acob Goodrich always knew he wanted to do something big with his life. For him, "big" meant obtaining a college degree and providing a positive example for his siblings and cousins.

He started his journey at Haskell Indian Nations University and later returned to Tahlequah to be close to family and finish his education at Northeastern State University.

Goodrich, an American Indian of Cherokee and Creek descent, earned a bachelor's degree in Health and Human Performance and Community Health Education with a minor in Psychology in the spring of 2016.

But getting to that point was not easy. Goodrich, who battles epilepsy, said that was his main obstacle while pursuing his education.

"Being epileptic, you have to constantly monitor your sleep, food intake, caffeine intake, sugar intake," Goodrich said. "There is basically a level you can't pass and keeping track of all that was a burden throughout school."

In addition to monitoring his sleep and food/beverage intakes, Goodrich said his professors, like Dr. Ahmet Ozturk and Margaret Dobbs, looked out for him.

Ozturk, a professor of Health and Kinesiology at NSU, knows how to keep you on your toes while having fun, Goodrich said.

"He would really push you and if he knew you were slacking he would ask what was going on," Goodrich said. "He would ask what he could do to help."

He also had an amazing support system at home.

"You know those stressful nights when you're studying and nothing is going right? I could call my mom and she would give me that confidence boost," Goodrich said.

Not only did she listen, she served as a role model by pursuing an education. Goodrich's mother went to nursing school and after completing that she pursued another bachelor's degree while she was working.

Goodrich said, "If it weren't for her, I would have messed up a long time ago."

On campus, Goodrich found a brotherhood he never knew he needed: the American Indian men's fraternity, Phi Sigma Nu.

"The first person I met from the fraternity was my brother, Daniel Jackson," Goodrich said. "He was in my psychology class and approached me to tell me about the fraternity."

After consideration, Goodrich pledged the fraternity in the spring of 2012.

"It was the best decision I ever made, because I have so many different opportunities now," Goodrich said. "My older fraternity brothers are lawyers, district attorneys, police officers and doctors-all successful professionals."

All of the fraternity brothers are ready to help and mentor, he said.

"Now that I've graduated, I am in the process of creating my life and career," Goodrich said. "I can help my younger brothers in the fraternity."

Goodrich's future plans include working as a physical education instructor at a gym and working within the community health field.

Goodrich interned with Jeff Tucker of Cherokee Nation's Healthy Nation during his capstone project of his education. During his time interning, Healthy Nation promoted good health within the community by organizing healthy events like 5K races, teaching area school children about healthy living and helping with organic gardening, he said.

"I think that is the perfect job. I would love to work there or something like it within my community."

The University

Northeastern State University is a comprehensive regional university that prepares students to succeed as global citizens by providing exceptional undergraduate and graduate programs, along with the only Doctorate of Optometry offered in Oklahoma (one of only 19 nationwide) and the only Bachelor of Arts degree in Cherokee Education in the nation.

History

Northeastern was founded in 1846 as the Cherokee National Female Seminary, which opened in 1851. On March 6, 1909, the Oklahoma Legislature purchased the Seminary from the Cherokee Nation, and the following September classes began at the newly formed Northeastern State Normal School. In 2009, the NSU Centennial Celebration highlighted the university's 100 years as a state institution and dedicated a monument to the pre-eminant Cherokee scholar, Sequoyah.

Center for Tribal Studies

The Center for Tribal Studies, founded in 1990, is a resource for bridging communication and interaction between tribal nations and the university. Within the context of American Indian higher education, the Center collaborates with other campus entities in program development, strategic planning, research guidance, student engagement and scholarly activities. Northeastern State University is a destination of choice for American Indian education, and the diverse campus culture nurtures a strong sense of community for Native students. Through educational leadership, cultural knowledge and professional development among students, scholars emerge - many of whom will serve in professions benefiting tribal governments and Indigenous communities.

Cherokee Language Degree Programs

Unique to Northeastern State University, the Bachelor of Arts in Cherokee Language Education is the only American Indian language education degree available in the United States with a curriculum leading to state certification for teachers. Since 2005, the program has brought together university, global and local interests as part of a plan to strengthen the Cherokee language for future generations. In 2009, a bachelor's degree in Cherokee Cultural Studies was added as an option to study language along with other aspects of cultural studies for non-teachers. A Cherokee Studies minor is also available. With alumni now employed at universities and at the Cherokee Language Immersion School, NSU graduates play a vital role in language revitalization.

Symposium on the American Indian

The 45th Annual Symposium on the American Indian is scheduled for April 17-22, 2017 hosted by the American Indian Heritage Committee. The symposium theme is Indian Givers: Indigenous Inspirations. Features include lectures, presentations, films, and cultural activities. Keynote speakers include: Jaclyn Roessel (Navajo), Education and Public Programs Director, Heard Museum; Jeff Corntassel (Cherokee), Associate Professor and Graduate Advisor in the School of Indigenous Governance at the University of Victoria, Canada; Gerald Taiaiaki Alfred (Mohawk), Professor of Indigenous Governance and Political Science at the University of Victoria, Canada; and Devon Mihesuah (Choctaw/Chickasaw), Cora Lee Beers Price Teaching Professor in International Cultural Understanding at the University of Kansas. For more detailed information about these and other guest speakers, visit our website at: www.nsuok.edu/symposium.

American Indian Undergraduate Enrollment

By Degree and Academic Major - Fall 2016

| By Degree and Academic Major - Fall 2016 | | | |
|--|-----|---|--------|
| BACHELOR OF ARTS | 283 | BACHELOR OF SCIENCE | 650 |
| American Indian Studies | 13 | Applied Physics | 1 |
| Art | 15 | Biology | 83 |
| Cherokee Cultural Studies | 11 | Cellular and Molecular Biology | 26 |
| Communication Studies | 9 | Chemistry | 27 |
| English | 24 | Computer Science | 40 |
| Geography | 6 | Criminal Justice | 107 |
| History | 13 | Cyber Security | 1 |
| Media Studies | 24 | Environmental, Health & Safety Management | 63 |
| Music | 1 | Health & Human Performance | 99 |
| Political Science | 9 | Health Care Administration | 43 |
| Psychology | 132 | Human & Family Science | 29 |
| Sociology | 16 | Integrative Biology | 15 |
| Spanish | 3 | Legal Studies | 7 |
| Theatre | 3 | Mathematics | 14 |
| Visual Communication | 4 | Medical Lab Science | 9 |
| | | Nutritional Sciences | 31 |
| | | Organizational Leadership | 25 |
| BACHELOR OF ARTS IN EDUCATION | 69 | Speech Language Pathology | 30 |
| Art Education | 4 | | |
| Cherokee Education | 4 | | |
| English Education | 34 | BACHELOR OF SCIENCE IN EDUCATION | 238 |
| Social Studies Education | 27 | Early Childhood Education | 63 |
| | | Elementary Education | 101 |
| | | Health & Physical Education | 39 |
| BACHELOR OF BUSINESS ADMINISTRATION | 320 | Mathematics Education | 19 |
| Accounting | 81 | Special Education - Mild/Moderate | 16 |
| Business - Undeclared | 2 | | |
| Business Administration | 77 | | |
| Entrepreneurship | 9 | BACHELOR OF SCIENCE IN | |
| Finance | 28 | SCIENCE EDUCATION | 12 |
| Hospitality & Tourism Management | 27 | | |
| Information Systems | 16 | | |
| International Business | 7 | BACHELOR OF SCIENCE IN NURSING | 35 |
| Management | 31 | | |
| Marketing | 33 | | |
| Supply Chain Management | 9 | BACHELOR OF TECHNOLOGY | 5 |
| BACHELOR OF SOCIAL WORK | 67 | PRE-PROFESSIONAL PROGRAMS | 17 |
| Pre-Social Work | 48 | | 3 |
| Social Work | 19 | Dental Hygiene Medicine | 3 4 |
| | | Medicine Nursing | 8 |
| | | Physical Therapy | 1 |
| BACHELOR OF MUSIC EDUCATION | 4 | Medical Imaging | 1 |
| BACHELOR OF GENERAL STUDIES | 35 | NON-DEGREE SEEKING | 12 |
| POST-GRADUATE | 8 | | |
| Post Baccalaureate Pre-Health | 8 | | |
| | • | | |
| | | | |

TOTAL DECLARED MAJORS 1743

TOTAL UNDECLARED MAJORS 759

TOTAL UNDERGRADUATE ENROLLMENT

2502

American Indian Graduate Enrollment

BY DEGREE AND ACADEMIC MAJOR >> FALL 2016

| MASTER OF EDUCATION | 85 |
|---|----|
| Early Childhood Education | 3 |
| Instructional Leadership | 1 |
| Mathematics Education | 7 |
| Reading | 28 |
| School Administration | 25 |
| Science Education | 4 |
| Special Education - Autism Spectrum Disorders | 10 |
| Teaching | 7 |
| MASTER OF ARTS | 18 |
| American Studies | 10 |
| Communication Arts | 2 |
| English | 6 |
| MASTER OF BUSINESS ADMINISTRATION | 24 |
| Business Administration | 14 |
| Professional | 10 |
| DOCTOR OF OPTOMETRY | 17 |

| MASTER OF SCIENCE | 149 |
|--|-----|
| Accounting & Financial Analysis | 13 |
| Counseling | 48 |
| Criminal Justice | 15 |
| Environmental/Health/Safety Management | 9 |
| Health & Kinesiology | 10 |
| Higher Education Leadership | 14 |
| Library Media/Information Technology | 6 |
| Natural Sciences | 6 |
| Nursing Education | 5 |
| Occupational Therapy | 7 |
| Speech Language Pathology | 15 |
| Substance Abuse Counseling | |
| CERTIFICATE PROGRAMS | 17 |
| Library Media Specialist | 4 |
| Reading Specialist Certificate | |
| School Administrator Certificate | 12 |
| | |

TOTAL DECLARED MAJORS 310

7

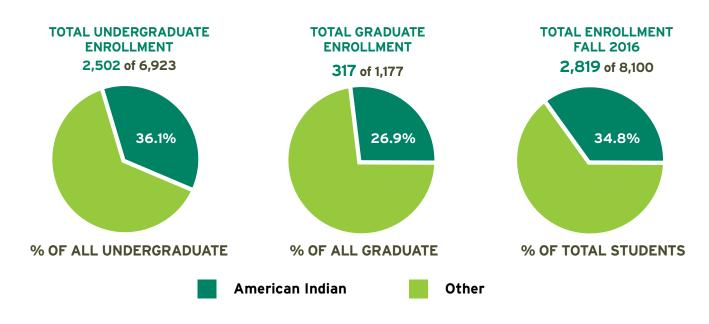
TOTAL UNDECLARED MAJORS

TOTAL GRADUATE ENROLLMENT 317

American Indian Enrollment

ENROLLMENT TOTAL >> FALL 2016

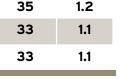
DATA SOURCE: NSU Office of Institutional Effectiveness



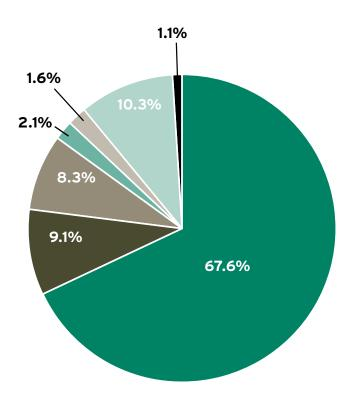
American Indian Enrollment

BY TRIBE >> FALL 2016

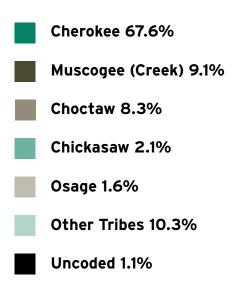
| TRIBE | STUDENTS | % TOTAL |
|-----------------------------|----------|---------|
| Absentee Shawnee | 13 | 0.4 |
| Apache | 7 | 0.2 |
| Caddo | 5 | 0.2 |
| Cherokee Nation | 1,996 | 67.6 |
| Cheyenne-Arapaho | 11 | 0.4 |
| Chickasaw Nation | 63 | 2.1 |
| Choctaw Nation | 245 | 8.3 |
| Citizen Band of Potawatomie | 17 | 0.6 |
| Comanche | 12 | 0.4 |
| Delaware | 20 | 0.7 |
| Eastern Shawnee | 2 | 0.1 |
| lowa | 3 | 0.1 |
| Kaw | 3 | 0.1 |
| Kickapoo | 2 | 0.1 |
| Kiowa | 12 | 0.4 |
| Miami | 2 | 0.1 |
| Muscogee (Creek) | 268 | 9.1 |
| Osage | 47 | 1.6 |
| Otoe-Missouria | 13 | 0.4 |
| Ottawa | 3 | 0.1 |
| Pawnee | 4 | 0.1 |
| Peoria | 5 | 0.2 |
| Ponca | 10 | 0.3 |
| Quapaw | 8 | 0.3 |
| Sac & Fox | 11 | 0.4 |
| Seminole Nation | 21 | 0.7 |
| Seneca-Cayuga | 14 | 0.5 |
| United Keetoowah Band | 30 | 1.0 |
| Wichita | 3 | 0.1 |
| Wyandotte | 3 | 0.1 |
| Other US Tribes | 35 | 1.2 |
| Other North American Tribes | 33 | 1.1 |
| Uncoded | 33 | 1.1 |



2,954 TOTAL*



ENROLLMENT BY TRIBE >> FALL 2016



^{*}Total includes individuals who have self-identified as multiple tribal affiliates

Degrees ConferredBy Degree and Academic Major - Summer 2015, Fall 2015, Spring 2016

| BACHELOR OF ARTS | 98 | BACHELOR OF SCIENCE | 165 |
|--|---|--|---|
| American Indian Studies | 2 | Biology | 32 |
| Cherokee Cultural Studies | 6 | Chemistry | 1 |
| Communication Studies | 1 | Computer Science | 4 |
| English | 8 | Criminal Justice | 43 |
| Geography | 1 | Environmental, Health & Safety Management | 19 |
| History | 7 | Health & Human Performance - Clinical/Wellness | 22 |
| Media Studies | 8 | Health Care Administration | 12 |
| Music | 1 | Human & Family Sciences | 14 |
| Political Science | 2 | Medical Lab Science | 3 |
| Psychology | 45 | Nutritional Sciences | 2 |
| Sociology | 10 | Organizational Leadership | 8 |
| Spanish | 3 | Speech Language Pathology | 4 |
| Theatre | 1 | Vision Science | 1 |
| Visual Communication | 3 | | |
| PACHELOD OF ADTS IN EDUCATION | | BACHELOR OF SCIENCE IN EDUCATION | 59 |
| BACHELOR OF ARTS IN EDUCATION | 4 | Early Childhood Education | 13 |
| Art Education | 1 | Elementary Education | 36 |
| English Education | 3 | Health & Physical Education | 4 |
| Social Studies Education | | Mathematics Education | 3 |
| BACHELOR OF SCIENCE IN | | Special Education - Mild/Moderate | 3 |
| | 2 | BACHELOR OF BUSINESS ADMINISTRATION | 56 |
| SCIENCE EDUCATION | 3 | Accounting | 17 |
| | | Business Administration | 6 |
| BACHELOR OF TECHNOLOGY | 2 | Entrepreneurship | 3 |
| | | Finance | 5 |
| BACHELOR OF SOCIAL WORK | 19 | Hospitality & Tourism Management | 5 |
| | | Information Systems | 5 |
| BACHELOR OF SCIENCE IN NURSING | 7 | Management | 6 |
| | _ | · · · · · · · · · · · · · · · · · · · | 8 |
| | | | |
| BACHELOR OF GENERAL STUDIES | 25 | Marketing Supply Chain Management | 1 |
| | 25 7 | • | |
| BACHELOR OF GENERAL STUDIES BACHELOR OF FINE ARTS | | • | 1 |
| BACHELOR OF FINE ARTS | 7 | Supply Chain Management TOTAL BACHELOR'S DEGREES | 1 S 445 |
| BACHELOR OF FINE ARTS MASTER OF EDUCATION | | Supply Chain Management | 1 S 445 |
| BACHELOR OF FINE ARTS MASTER OF EDUCATION Early Childhood Education | 7 22 | Supply Chain Management TOTAL BACHELOR'S DEGREES DOCTOR OF OPTOMETRY | 1 S 445 4 |
| MASTER OF EDUCATION Early Childhood Education Mathematics Education | 7 22 1 | Supply Chain Management TOTAL BACHELOR'S DEGREES | 1 S 445 |
| MASTER OF EDUCATION Early Childhood Education Mathematics Education Reading | 7 22 1 | TOTAL BACHELOR'S DEGREES DOCTOR OF OPTOMETRY MASTER OF SCIENCE IN NURSING | 1 S 445 4 |
| MASTER OF EDUCATION Early Childhood Education Mathematics Education Reading School Administration | 7 22 1 1 10 | TOTAL BACHELOR'S DEGREES DOCTOR OF OPTOMETRY MASTER OF SCIENCE IN NURSING MASTER OF SCIENCE | 1 s 445 4 47 |
| MASTER OF EDUCATION Early Childhood Education Mathematics Education Reading School Administration Science Education | 7 22 1 1 10 4 | TOTAL BACHELOR'S DEGREES DOCTOR OF OPTOMETRY MASTER OF SCIENCE IN NURSING MASTER OF SCIENCE Accounting & Financial Analysis | 1 S 445 4 4 47 4 |
| MASTER OF EDUCATION Early Childhood Education Mathematics Education Reading School Administration Science Education | 7 22 1 1 10 4 2 | TOTAL BACHELOR'S DEGREES DOCTOR OF OPTOMETRY MASTER OF SCIENCE IN NURSING MASTER OF SCIENCE Accounting & Financial Analysis Counseling | 4 4 47 47 |
| MASTER OF EDUCATION Early Childhood Education Mathematics Education Reading School Administration Science Education Teaching | 7 22 1 1 10 4 2 4 | TOTAL BACHELOR'S DEGREES DOCTOR OF OPTOMETRY MASTER OF SCIENCE IN NURSING MASTER OF SCIENCE Accounting & Financial Analysis Counseling Criminal Justice | 4 4 47 47 47 2 |
| MASTER OF EDUCATION Early Childhood Education Mathematics Education Reading School Administration Science Education Teaching MASTER OF ARTS | 7 22 1 1 10 4 2 4 | TOTAL BACHELOR'S DEGREES DOCTOR OF OPTOMETRY MASTER OF SCIENCE IN NURSING MASTER OF SCIENCE Accounting & Financial Analysis Counseling Criminal Justice Environ/Health/Safety Mgmt | 4 4 4 47 4 7 2 |
| MASTER OF EDUCATION Early Childhood Education Mathematics Education Reading School Administration Science Education Teaching MASTER OF ARTS Communication Arts | 7 22 1 1 10 4 2 4 | TOTAL BACHELOR'S DEGREES DOCTOR OF OPTOMETRY MASTER OF SCIENCE IN NURSING MASTER OF SCIENCE Accounting & Financial Analysis Counseling Criminal Justice Environ/Health/Safety Mgmt Health & Kinesiology | 4 4 4 7 4 7 2 4 |
| MASTER OF EDUCATION Early Childhood Education Mathematics Education Reading School Administration Science Education Teaching MASTER OF ARTS Communication Arts | 7 22 1 1 10 4 2 4 | TOTAL BACHELOR'S DEGREES DOCTOR OF OPTOMETRY MASTER OF SCIENCE IN NURSING MASTER OF SCIENCE Accounting & Financial Analysis Counseling Criminal Justice Environ/Health/Safety Mgmt Health & Kinesiology Higher Education Leadership | 4 4 4 7 4 7 2 4 4 12 |
| MASTER OF EDUCATION Early Childhood Education Mathematics Education Reading School Administration Science Education Teaching MASTER OF ARTS Communication Arts English | 7 22 1 1 10 4 2 4 4 3 1 | TOTAL BACHELOR'S DEGREES DOCTOR OF OPTOMETRY MASTER OF SCIENCE IN NURSING MASTER OF SCIENCE Accounting & Financial Analysis Counseling Criminal Justice Environ/Health/Safety Mgmt Health & Kinesiology Higher Education Leadership Library Media/Information Technology | 47 47 47 22 44 412 3 |
| MASTER OF EDUCATION Early Childhood Education Mathematics Education Reading School Administration Science Education Teaching MASTER OF ARTS Communication Arts English MASTER OF BUSINESS ADMINISTRATION | 7 22 1 1 10 4 2 4 | TOTAL BACHELOR'S DEGREES DOCTOR OF OPTOMETRY MASTER OF SCIENCE IN NURSING MASTER OF SCIENCE Accounting & Financial Analysis Counseling Criminal Justice Environ/Health/Safety Mgmt Health & Kinesiology Higher Education Leadership | 4 4 4 7 4 7 2 4 4 12 |
| MASTER OF EDUCATION Early Childhood Education Mathematics Education Reading School Administration Science Education Teaching MASTER OF ARTS Communication Arts | 7 22 1 1 10 4 2 4 3 1 | TOTAL BACHELOR'S DEGREES DOCTOR OF OPTOMETRY MASTER OF SCIENCE IN NURSING MASTER OF SCIENCE Accounting & Financial Analysis Counseling Criminal Justice Environ/Health/Safety Mgmt Health & Kinesiology Higher Education Leadership Library Media/Information Technology Natural Sciences | 47 44 47 22 44 412 33 |
| MASTER OF EDUCATION Early Childhood Education Mathematics Education Reading School Administration Science Education Teaching MASTER OF ARTS Communication Arts English MASTER OF BUSINESS ADMINISTRATION | 7 22 1 1 10 4 2 4 3 1 | TOTAL BACHELOR'S DEGREES DOCTOR OF OPTOMETRY MASTER OF SCIENCE IN NURSING MASTER OF SCIENCE Accounting & Financial Analysis Counseling Criminal Justice Environ/Health/Safety Mgmt Health & Kinesiology Higher Education Leadership Library Media/Information Technology Natural Sciences Speech Language Pathology | 47 47 47 42 44 41 12 3 1 |
| MASTER OF EDUCATION Early Childhood Education Mathematics Education Reading School Administration Science Education Teaching MASTER OF ARTS Communication Arts English MASTER OF BUSINESS ADMINISTRATION | 7 22 1 1 10 4 2 4 3 1 | TOTAL BACHELOR'S DEGREES DOCTOR OF OPTOMETRY MASTER OF SCIENCE IN NURSING MASTER OF SCIENCE Accounting & Financial Analysis Counseling Criminal Justice Environ/Health/Safety Mgmt Health & Kinesiology Higher Education Leadership Library Media/Information Technology Natural Sciences Speech Language Pathology | 47 47 47 2 4 4 12 3 1 10 |

Top Five Ranking Among Four-Year Colleges Serving American Indians

23rd Annual Winds of Change Issue, 2016-2017

RANKED BY NUMBER OF BACCALAUREATE DEGREE CONFERRED

| #1 | Northeastern State University | 358.7 |
|----|---|-------|
| #2 | University of Oklahoma - Norman Campus | 285 |
| #3 | University of Hawaii - Manoa | 266.3 |
| #4 | Oklahoma State University - Main Campus | 264.3 |
| #5 | University of New Mexico - Main Campus | 239.7 |

RANKED BY NUMBER OF FULL-TIME UNDERGRADUATES

| #1 | Northeastern State University | 1,162 |
|----|---|-------|
| #2 | Oklahoma State University - Main Campus | 948 |
| #3 | University of New Mexico - Main Campus | 845 |
| #4 | Fort Lewis College | 815 |
| #5 | University of Oklahoma - Norman Campus | 699 |

The material has been drawn from various sources including IPEDS, the Integrated Postsecondary Education Data System. IPEDS is mostly from the 2014 academic year.

American Indian Undergraduate and Graduate Enrollment

BY YEAR >> FALL SEMESTERS 1992 to 2016

| YEAR | UNDERGRADUATE | GRADUATE | TOTAL AMERICAN INDIAN | NSU TOTAL | % AMERICAN INDIAN |
|------|---------------|----------|-----------------------|-----------|-------------------|
| 2016 | 2,502 | 317 | 2,819 | 8,100 | 34.80 |
| 2015 | 2,510 | 326 | 2,836 | 8,276 | 34.27 |
| 2014 | 2,525 | 313 | 2,838 | 8,332 | 34.06 |
| 2013 | 2,513 | 255 | 2,768 | 8,559 | 32.34 |
| 2012 | 2,417 | 249 | 2,666 | 8,758 | 30.44 |
| 2011 | 2,290 | 236 | 2,526 | 9,361 | 26.98 |
| 2010 | 2,511 | 240 | 2,751 | 9,588 | 28.69 |
| 2009 | 2,309 | 257 | 2,566 | 9,318 | 27.54 |
| 2008 | 2,203 | 193 | 2,396 | 8,833 | 27.13 |
| 2007 | 2,343 | 252 | 2,595 | 9,261 | 28.02 |
| 2006 | 2,411 | 245 | 2,656 | 9,540 | 27.84 |
| 2005 | 2,396 | 240 | 2,636 | 9,702 | 27.17 |
| 2004 | 2,435 | 281 | 2,716 | 9,562 | 28.40 |
| 2003 | 2,422 | 223 | 2,645 | 9,297 | 28.45 |
| 2002 | 2,257 | 243 | 2,500 | 8,984 | 27.83 |
| 2001 | 2,187 | 183 | 2,370 | 8,603 | 27.55 |
| 2000 | 1,962 | 139 | 2,101 | 8,378 | 25.08 |
| 1999 | 1,769 | 91 | 1,860 | 8,121 | 22.90 |
| 1998 | 1,920 | 120 | 2,040 | 8,462 | 24.11 |
| 1997 | 1,875 | 109 | 1,984 | 8,503 | 23.33 |
| 1996 | 1,760 | 99 | 1,859 | 8,710 | 21.34 |
| 1995 | 1,786 | 130 | 1,916 | 8,273 | 23.16 |
| 1994 | 1,766 | 135 | 1,901 | 9,374 | 20.28 |
| 1993 | 1,582 | 138 | 1,720 | 9,299 | 18.50 |
| 1992 | 1,521 | 172 | 1,693 | 9,527 | 17.77 |

STAFF

Sara Barnett, M.Ed. *Muscogee (Creek)*Director

Alisa Douglas, B.A. Seminole Coordinator for Student Programs

Marsey Harjo, M.S. Seminole Administrative Assistant

AMERICAN INDIAN STUDENT ORGANIZATIONS

Alpha Pi Omega Sorority American Indian Business Leaders American Indian Science & Engineering Society Cherokee Promise Native American Student Association Phi Sigma Nu Fraternity

CENTER FOR TRIBAL STUDIES

LOCATION

Bacone House 320 Academy St. Tahlequah, OK 74464

918-444-4350 tribalstudies@nsuok.edu www.nsuok.edu

OFFICE HOURS

Monday through Friday 8:00 a.m. - 5:00 p.m.

45TH ANNUAL SYMPOSIUM ON THE AMERICAN INDIAN

Indian Givers: Indigenous Inspirations

April 17-22, 2017

MAILING ADDRESS

Center for Tribal Studies 600 N. Grand Ave. Tahlequah,OK 74464